

HBS-0150-1 SINGLE TOWER DESICCANT AIR DRYER GENERAL ARRANGEMENT

DRAWING NO. A TOO A DOO

AT20-1362

REV.

TOLERANCES UNLESS OTHERWISE SPECIFIED:

FRACTIONS = \pm 1/4 "
ANGLES = \pm 3°

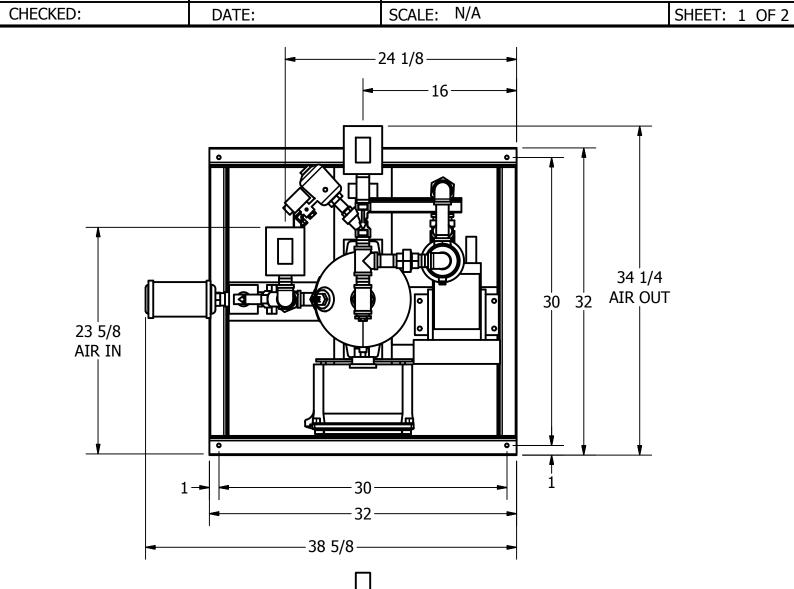
INCHES = ± 1/2 "

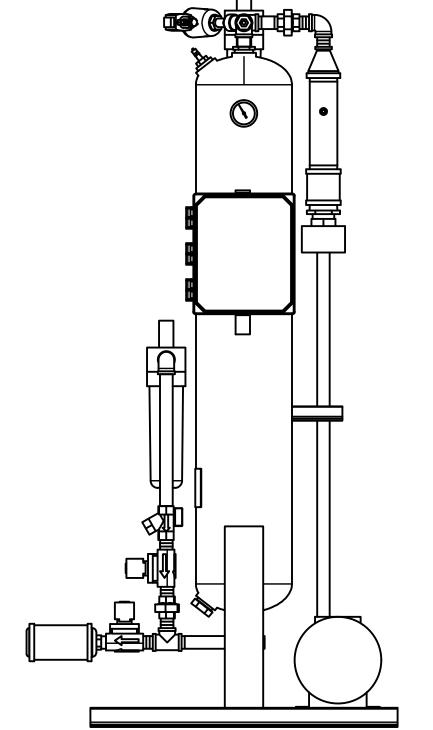
FINISH = 250

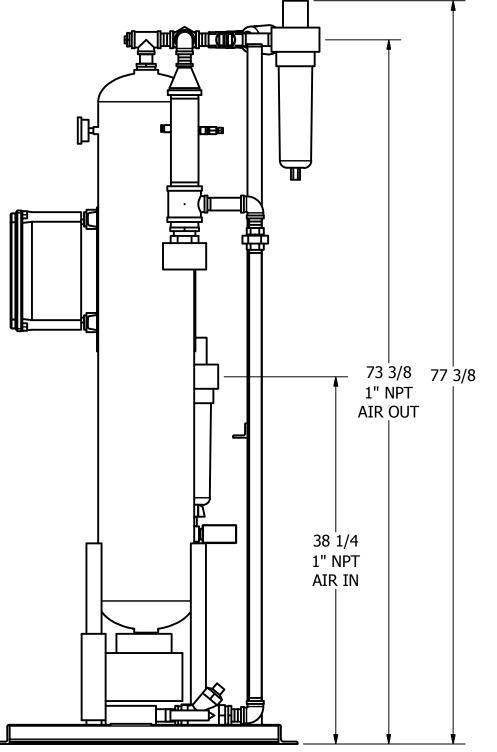
THE SPECIFICATIONS AND DRAWINGS DISCLOSED HEREIN ARE THE SOLE PROPERTY OF ALTEC AIR, AND SHALL NOT BE COPIED OR USED AS THE BASIS FOR SALE OR MANUFACTURE WITHOUT EXPRESS WRITTEN PERMISSION.

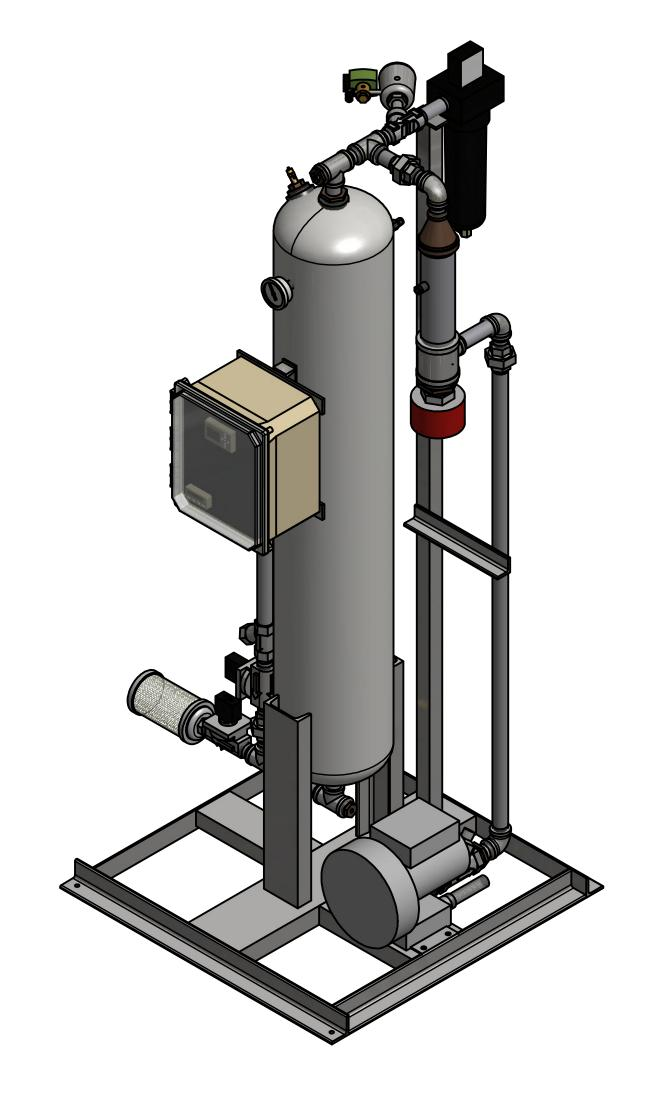
REVISION LOG

REV. ECO. DESCRIPTION DATE APPROVED
A









PRELIMINARY



DATE:

CHECKED:

HBS-0150-1 SINGLE TOWER DESICCANT AIR DRYER GENERAL ARRANGEMENT

SHEET: 2 OF 2

DRAWING NO. **AT20-1362**

REV.

TOLERANCES UNLESS OTHERWISE SPECIFIED:

FRACTIONS =± 1/4 "

ANGLES = \pm 3° INCHES = \pm 1/2 "

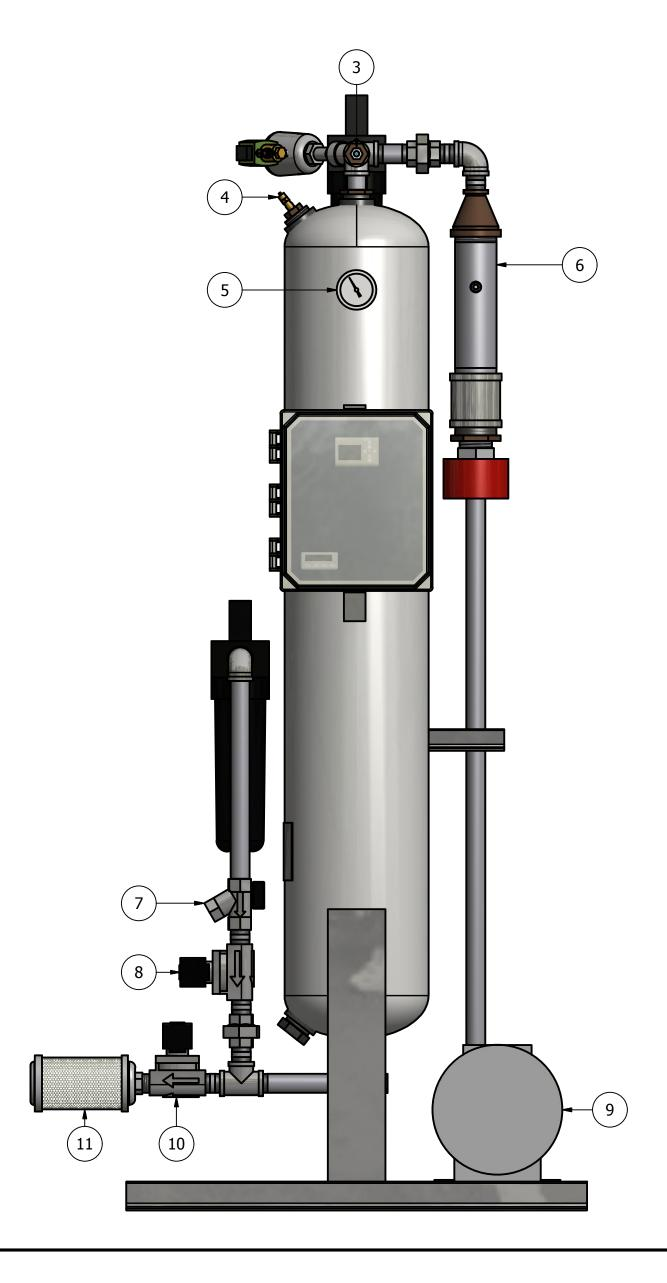
FINISH = 250

THE SPECIFICATIONS AND DRAWINGS DISCLOSED HEREIN ARE THE SOLE PROPERTY OF ALTEC AIR, AND SHALL NOT BE COPIED OR USED AS THE BASIS FOR SALE OR MANUFACTURE WITHOUT EXPRESS WRITTEN PERMISSION.

REVISION LOG

REV. ECO. DESCRIPTION DATE APPROVED

SCALE: N/A



ITEM	QTY	DESCRIPTION	
1	1	ANGLE BODY VALVE, OUTLET	
2	1	PARTICULATE AFTER-FILTER	
3	1	MOISTURE INDICATOR	
4	1	RELIEF VALVE, TANK	
5	1	PRESSURE GAUGE, TANK	
6	1	1.5 KW HEATER	
7	1	CHECK VALVE, INLET	
8	1	SOLENOID VALVE, INLET	
9	1	1/2 HP BLOWER	
10	1	SOLENOID VALVE, EXHAUST	
11	1	MUFFLER, EXHAUST	
12	1	COALESCER PRE-FILTER	
13	1	TIMED DRAIN	
14	1	CHECK VALVE, BLOWER	
15	125 LBS	DESICCANT	

PARTS LIST

PRELIMINARY